uoktalarms



SMA Series

Surface-mount architectural battery unit



Standard features

- Easy to install on the ceiling surface or pendant-mount (pendant kit sold separately)
- Thermoplastic decorative housing, white finish or optional black
- High-temperature rated lithium battery with protection control module
- · Infrared remote test control
- Two-wire universal AC input: 120-277VAC 50/60Hz
- Minimum 90 minutes of emergency lighting
- Battery full recharge in 24 hours
- Fixed, optimized light distribution for ceiling heights up to 12 ft
- Four high-intensity LED with redundant connections; 140 lm/W
- Listed UL924 for damp locations: 50° to 104°F
- BC California Energy Commission Title 20
- Warranty details at: www.lightalarms.com

Optional features

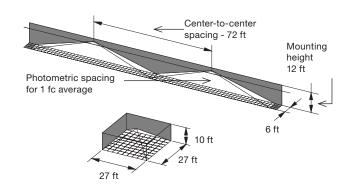
- Time delay: 15 minutes
- Self-test and diagnostics
- Nexus®Pro: Bluetooth® central monitoring system
- · Fixed, square light distribution for area of rescue, up to 12-ft ceilings



Photometric performance

The SMA Series has a fixed lighting distribution, optimized by design for ceiling heights up to 12 ft. Unlike equipment with adjustable lights, the SMA Series makes the installation faster and prevents errors leading to insufficient lighting on the path of egress.

The **SMA Series** delivers a stable and consistent illumination making it easy to specify in a wide range of applications. The spacing of illumination ranges from 62 to 80 feet for standard units (corridor). The area-of-rescue option covers a square surface up to 729 ft² (27 ft x 27 ft).



Spacing: standard unit - 6 ft wide corridor

Mounting height	Spacing center-to-center	Single unit coverage
8 ft	62 ft	57 ft
10 ft	80 ft	77 ft
12 ft	72 ft	69 ft



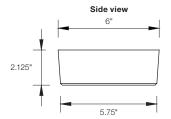




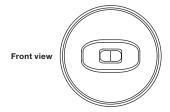


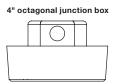


Dimensions (Dimensions are approximate and subject to change)









Ordering format

Series	Color	Unit type	Options
SMA= Surface mount architectural	W = Factory white B = Black	Blank= Standard charger D= Advanced diagnostics, non-audible NEXP= Nexus®Pro wireless Bluetooth®	Blank= No options D3= 15 minute time delay SQ= Square lighting pattern

Example: SMAWDSQ

NOTE: Pendant mount compatible. Pendant kit sold separately.